

ATTACHMENTS

Table of Contents

7.1	PA2022054-2 Planning Permit Amendment at 7 Corbetts Road, Gordon	
	Attachment 1 Proposed plans5	



AMENDED TOWN PLANNING PLANS

PROPOSED CARPORT PROJECT

ADDRESS 7 CORBETTS ROAD, GORDON VIC 3345

CLIENT D. J. COLLINS & S. ALBANI

DOCUMENT VERSION						
TP1	04/06/2023	ISSUE FOR COUNCIL SUBMISSION				
TP2	31/07/2023	REVISED TO COUNCIL COMMENTS				
TP3	23/10/2023	REVISED SITE PLAN				
TP4	11/11/2023	ADDED CONTAINER				

L DIMENSIONS, LEVELS & EXISTING CONDITIONS MUST BE ECKED BEFORE COMMENCING ANY WORK OR MAKING SHOP SAWINGS. USE FIGURED DIMENSIONS ONLY. DO NOT SCALE THIS AWING. DO NOT USED THIS PLANS UNLESS STAMPED BY III DING SLIDVEYOR

PROPOSED CARPORT

COVER PAGE

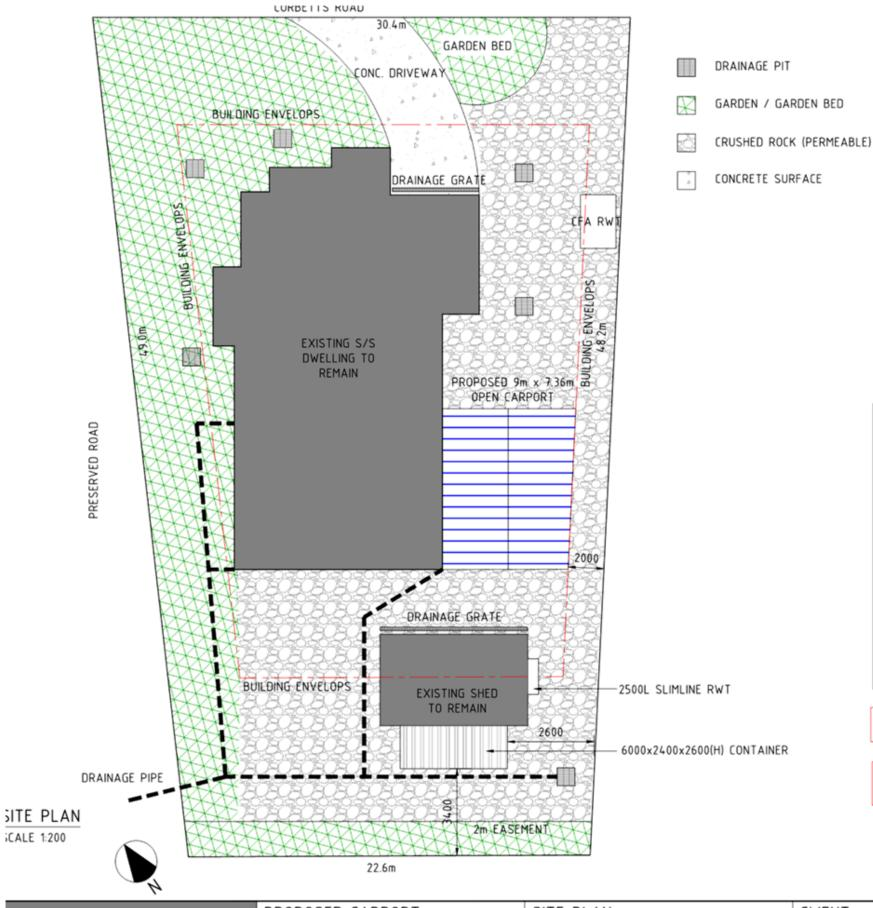
CLIENT

D.J. COLLINS & S. ALBANI



0413 268 702 VANCE@RUBIKSOLUTIONS.COM.AU

DESIGNED VP	PROJECT S23087
CHECKED	SHEET
VP VP	TPN



AREA ANALYSIS 275 SQ.M EX. HOUSE EX. SHED 60 SQ.M CONC. DRIVEWAY 50 SQ.M PROPOSED CARPORT 66 SQ.M SITE AREA 1230 SQ.M SITE COVERAGE 385 (31.3%) PERMEABLE AREA 845 (69%)

GENERAL NOTE

THIS DRAWINGS SHALL NOT BE SCALED

WRITTEN DIMENSIONS WILL TAKE PRECEDENCE OVER SCALED DIMENSIONS

THE BUILDER SHALL VERIFY ALL MEASUREMENTS, DIMENSIONS AND INTENT PRIOR CONSTRUCTION

STORMWATER NOTES

IT SHALL BE THE RESPONSIBILITY OF THE CONTRACTOR TO VERIFY WITH THE RELEVANT AUTHORITY THE SUITABILITY OF EXISTING DRAINS, PITS, AND TRAPS FOR CONNECTION WORKS

CONNECT NEW DOWNPIPES TO EXISTING STORMWATER DRAINAGE SYSTEM

SITE LEVEL

BUILDER TO CHECK LEVEL ONSITE

BUILDER TO CHECK ALL EXISTING CONDITIONS.

GUTTER & DOWNPIPES

INSTALLATION OF GUTTER & DOWNPIPE MUST COMPLY WITH PART 3.5.2.4 OF NCC 2019 & AS3500.3

BUILDER TO CHECK ALL THE DIMENSIONS ONSITE BEFORE COMMENCING MANUFACTURING / CONSTRUCTION PROCESS

IF THERE REQUIRES ANY FURTHER INFORMATION OR CLARIFICATION, STOP WORK AND CONTACT THIS OFFICE IMMEDIATELY FOR FURTHER INSTRUCTION

PORTANT NOTE

CALE 1:200

L DIMENSIONS, LEVELS & EXISTING CONDITIONS MUST BE ECKED BEFORE COMMENCING ANY WORK OR MAKING SHOP AWINGS. USE FIGURED DIMENSIONS ONLY. DO NOT SCALE THIS AWING. DO NOT USED THIS PLANS UNLESS STAMPED BY

PROPOSED CARPORT

SITE PLAN

CLIENT

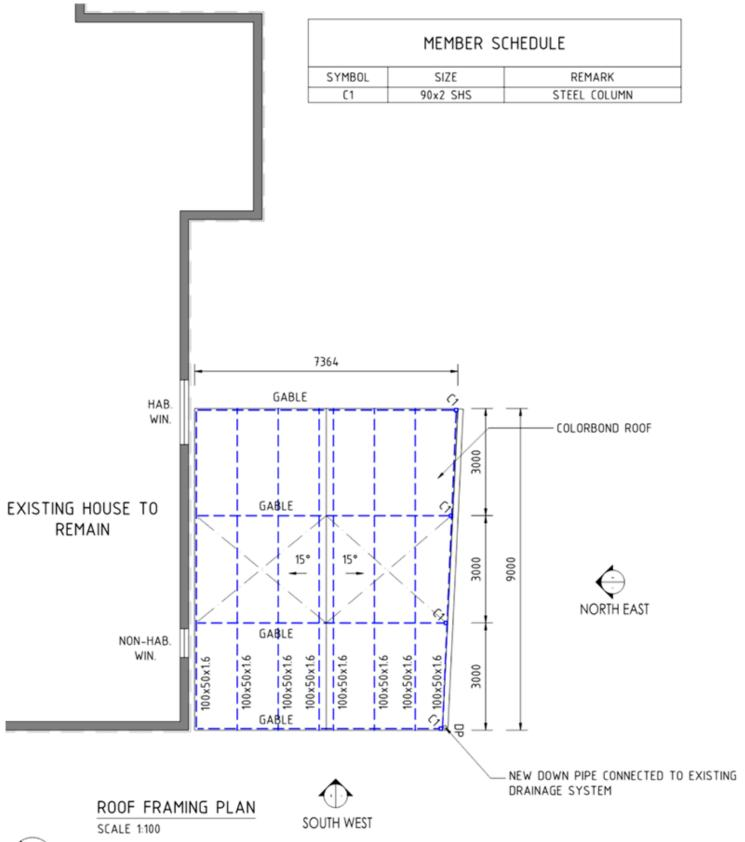
D.J. COLLINS & S. ALBANI

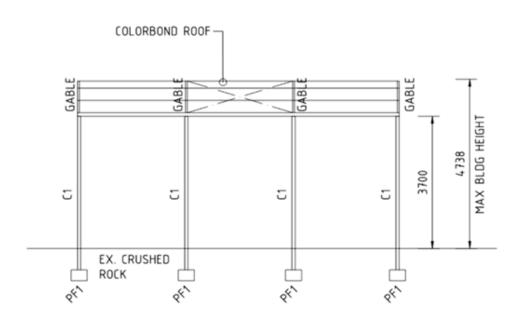


0413 268 702 VANCE@RUBIKSOLUTIONS.COM.AU

DESIGNED VP	PROJECT S23087
CHECKED VP	SHEET TD1

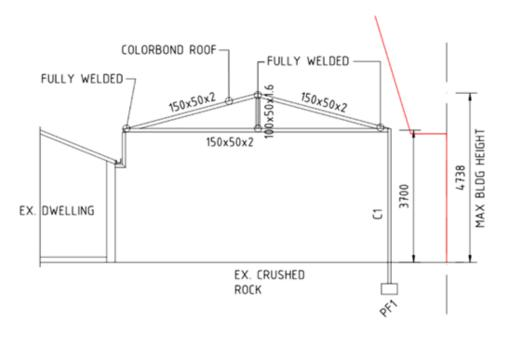
Item 7.1 - Attachment 1 Page 4





NORTH-EAST ELEVATION

SCALE 1:100



SOUTH-WEST ELEVATION

SCALE 1:100



PORTANT NOTE

L DIMENSIONS, LEVELS & EXISTING CONDITIONS MUST BE ECKED BEFORE COMMENCING ANY WORK OR MAKING SHOP SAWINGS. USE FIGURED DIMENSIONS ONLY, DO NOT SCALE THIS SAWING. DO NOT USED THIS PLANS UNLESS STAMPED BY III DING SLIPVEYOR

PROPOSED CARPORT

CLIENT

D.J. COLLINS & S. ALBANI



DESIGNED VP	PROJECT S23087
CHECKED	SHEET
VP	TP2